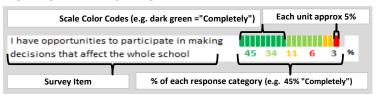
NEW FIELD

MY VOICE, MY SCHOOL Parent/Guardian Survey 2015 Report

HOW TO READ THIS REPORT



MEASURE SCORES

- Scores are calculated by aggregating the response items in that measure, giving more weight to those reponse items that are harder to agree with.
- Because schools are compared to other schools in the district, performance may be labeled "weak" despite having a majority of positive responses to individual items.

SCORE SCALE 80-100 VERY STRONG STRONG NEUTRAL WFAK

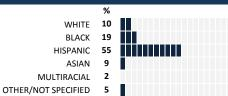
0-19 VERY WEAK

RESPONSE RATE

My School's Response Rate > 75%

- Results not reported for schools with a response rate less than 30%.
- · Response rate estimated by dividing the school's April 2015 enrollment by total number of children parents report having at the school.

SURVEYED PARENT RACE



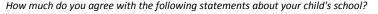
SCHOOL RECOMMENDATION

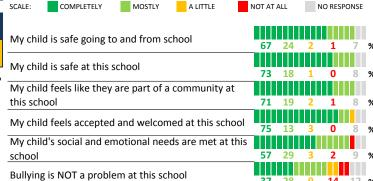
How likely are parents to recommend this school, on a scale of 1 to 10?

My School's Average Score

9.0

SCHOOL SAFETY

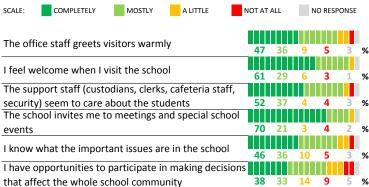




SCHOOL COMMUNITY

My School's Score	41	NEUTRAL
-------------------	----	---------

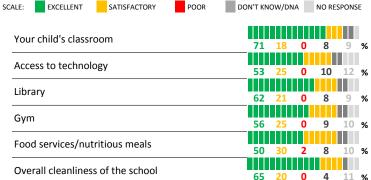
How much do you agree with the following statements about your child's school?



QUALITY OF FACILITIES

My School's Score	84	VERY STRONG
-------------------	----	-------------

How would you rate the quality of the following facilities at your school?



PARENT-TEACHER PARTNERSHIP

My School's Score	80	VERY STRONG

How much do you garee with the following statements about your child's

Tiow much do you agree with the johowing statements about your child's						
teacher?						
SCALE: COMPLETELY MOSTLY A LITTLE	A TA TON	ıLL	N	O RESP	ONSE	
						1
The teacher(s) respects me	89	9	1		1	%
The teacher(s) does his or her best to help my child	IIIII	ЙП	m	ЙI		ĺ
learn	87	11	1	0	1	%
The teacher(s) always has my child's best interest in		Щ	ЩШ	Щ		١.
mind	83	14	2	0	1	%
I am comfortable sharing my concerns with this						
teacher(s)	83	14	2	1	2	%
My child can learn a lot from this teacher(s)	86	12	1	1	1	%
My child will be more successful as an adult because						9
of this teacher(s)	81	16	2	0	1	%
The teacher(s) let me know what they are working						
on in class	76	19	3	0	1	% (
The teacher(s) contacts me personally to discuss my				ш		
child (strengths, weaknesses)	73	19	3	2	2	%
The teacher(s) provides suggestions for how to						-
support my child in school	78	18	1	1	3	%

ADDITIONAL ITEMS

How much do you agree w	vith the following statements?
-------------------------	--------------------------------

SCALE: COMPLETELY MOSTLY A LITTLE	NOT AT ALL NO RESPONSE
I'm happy with my child's summer learning opportunities.	48 29 7 6 9 %
I feel like grading practices in this school are fair	58 27 3 3 10 %
The children at this school respect the school staff	63 24 1 3 9 %
-bLD 610394 Notwork Notwork 2	

